Hydraulic Ironworker

This series of products are ideal equipment for cutting all kinds of angle steel, I-beam, U-shape steel, right angle or 45 degree angle steel







HARSLE can provide different sizes of punched and dies are available, customers can also choose different types from the catalog.





Bending function shares the same position with punching function, it can bend same work pieces into different angles or shapes; it can be used as a small press brake machine.

LOUVER PUNCHING (Optional)






Louver Punching function shares the same position with hole punching function, it can form the Louvers step by step.





Angle steel, channel steel, flat steel, round bar and square bar can be cut by this machine, customers should choose relevant machine model to cut their varisized products.




ANGLE CUTTING MAIN FUNCTIONS

Machine can cut any size of angle steel whose length is smaller than its Max. Capacity.

Hydraulic angle steel fixing device is optional.



Positioning ruler on the worktable can control the cutting shape and cutting length with higher accuracy.



Machine can cut small flat sheets, this function can be used as shearingmachine

NNO CH



ROUND AND SQUARE CUTTING (Optional) MAIN FUNCTIONS


The quantity and size of the round or square holes can be customized according to customers' requirements.

It share the same working position with channel cutting function.



Note: Channel cutting optional function or round and square function is alternative





Position ruler on the worktable can help customer to get different sizes of 90°slots.

you can cut several 90 ° and 45 ° angles with the help of special dies.it is very easy to fulfill the daily metal sheet bending work by making the bending moulds.

